## Vacuum Filter

## **AFJ** Series



Nominal filtration rating 15,40,80 µm

flow capacity Max. 660 L/min (ANR)

AFJ

ZCUK AMJ

AMV

ZH -X185

Related

Products

 Elements can be reused by washing them.

\* For 40 μm and 80 μm

Water drops can be removed

Water drop removal ratio: 809
 For water drop removal type



Better environmental resistance with 2 layer construction



Material: Polycarbonate

## The bowl is covered with a transparent bowl guard!

There are no windows on the bowl guard and the inner bowl is instead covered with a polycarbonate transparent bowl guard. Now, even if the environment changes and the bowl is exposed to corrosive chemical or oil splash, the foreign matter will not stick directly to the pressurized bowl. This can reduce risk of bowl breakage.



passing through the deflector.

## 2 types are available for different applications.






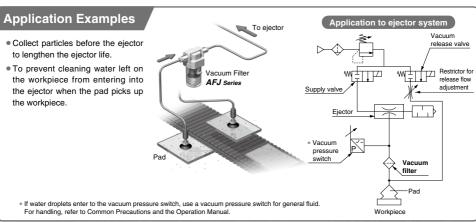




gal force.







## **Vacuum Filter** AFJ20 to AFJ40









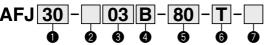
AFJ20

ZCUK

AMJ

AFJ AMV ZH -X185 Related Products

#### **How to Order**



Option/Nominal filtration rating/Type/Semi-standard: Select one of each for a to f. Semi-standard: When more than one specification is required, indicate in alphanumeric order.

_									
				_	Symbol	Description		Body size	•
						20	30	40	
				Nil	Rc	•	•	•	
2		Pipe	thread type	N	NPT	•	•	•	
				F	G	•	•	•	
				+					
				01	1/8	•	_	_	
6			Port size	02	1/4	•	•	•	
v		,	OIT SIZE	03	3/8	_	•	•	
					1/2	_	_	•	
				+					
_	.u 0.	_		Nil	Without mounting option	•	•	•	
•	Option	а	Mounting	B Note 1)	With bracket	•	•	•	
				+					
	الع تے	n		5	5 μm	•	•	•	
6	Nominal filtration rating	b	Element	40	40 μm	•	•	•	
	2 ₹ 5			80	80 μm	•	•	•	
				+					
_	g		Water drop removal type/	S	Water drop removal type	•	•	•	
0	Туре	С	Large flow type	Т	Large flow type	•	•	•	
				+					
			Bowl Note 2)	Nil	Polycarbonate bowl	•	•	•	
	_	d	BOWI	6	Nylon bowl	•	•	•	
	l da l		+						
a	tai	е	Flow direction	Nil	Flow direction: Left to right	•	•	•	
v	Semi-standard	L	1 low direction	R	Flow direction: Right to left	•	•	•	
	Ser			+					
	0,	f	Pressure unit	Nil	Name plate and caution plate in imperial units: MPa/°C	•	•	•	
		<u>'</u>	riessure unit	Z Note 3)	Name plate and caution plate in imperial units: psi/°F	O Note 4)	O Note 4)	O Note 4)	

Note 1) Option B is not assembled and supplied loose at the time of shipment. Assembly of a bracket and 2 mounting screws.

Note 2) Refer to Chemical data on page 786 for chemical resistance of the bowl.

Note 3) For pipe thread type NPT. This product is for overseas use only according to the new Measurement Law. (The SI unit type is provided for use in Japan.)

Note 4) O: For pipe thread type NPT only

## AFJ20 to AFJ40 Series

**Standard Specifications** 

	Model	odel		J20	AF	J30	AFJ40			
Port size	1/8	1/4	1/4	1/4	3/8	1/2				
Fluid						Air				
Ambient and flui	d temperature				–5 to	60°C (No free	ezing)			
Proof pressure						0.5 MPa				
Operating pressu	ire range					-100 to 0 kPa	l			
Vacuum release	pressure				0.5	MPa or less N	ote 6)			
Nominal filtration	rating Note 1) to Note	4)	5 μm, 40 μm, 80 μm							
Drain capacity [cm³]			8		25		45			
Bowl material			Polycarbonate							
Bowl guard			Standard (Polycarbonate)							
	Water drop	5 μm	80	100	180	230	200	310	370	
	removal type	<b>40</b> μ <b>m</b>	100	130	040	340	230	390	500	
Recommended flow rate Note 5)	(-S)	<b>80</b> μ <b>m</b>	100	130	210	340	230	390	500	
[L/min (ANR)]		<b>5</b> μ <b>m</b>	100	140	190	250	210	350	440	
	Large flow type (-T)	<b>40</b> μ <b>m</b>	120	180	220	380	250	480	000	
	(1)	<b>80</b> μ <b>m</b>	120		230	380	250	480	660	
Weight [kg]	0.	08	0.	18	0.36					

Note 1) The size of solid particles collectable by the element 40  $\mu m$  (80  $\mu m$ ) shall be 40  $\mu m$  (80  $\mu m$ ) or more in depth x height x width.

#### Options/Part No.

Model	AFJ20	AFJ30	AFJ40
Bracket assembly Note)	AF22P-050AS	AF32P-050AS	AF42P-050AS

Note) Assembly of a bracket and 2 mounting screws

#### Bowl Assembly/Part No.

	,,,, a.c.i.c	•		
Bowl material		Model		
Down material	AFJ20	AFJ30	AFJ40	
Polycarbonate	C2SJ	C3SJ	C4SJ	
Nylon	C2SJ-6	C3SJ-6	C4SJ-6	

Note) Bowl assembly includes the bowl O-ring.

Note 2) 5  $\mu m$  elements use fiber type element which filtrate 5  $\mu m$ .

Note 3) The element for 40  $\mu m$  uses a resin mesh with openings of 40  $\mu m$  in height and width. Note 4) The element for 80  $\mu m$  uses a resin mesh with openings of 80  $\mu m$  in height and width.

Note 5) The amount of processed air when the initial pressure loss is 4 kPa.

Note 6) Do not use the product under pressure except momentary pressure, such as pressure release.

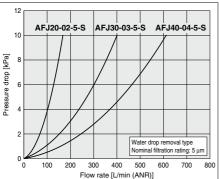
## Vacuum Filter AFJ20 to AFJ40 Series

#### Flow Rate Characteristics (Representative values)

#### Water Drop Removal Type

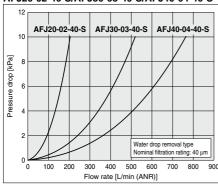
5 μm

#### AFJ20-02-5-S/AFJ30-03-5-S/AFJ40-04-5-S



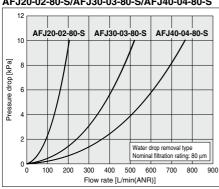
**40** μm

#### AFJ20-02-40-S/AFJ30-03-40-S/AFJ40-04-40-S



**80** μm

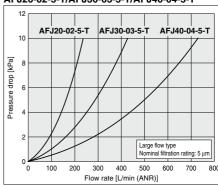
#### AFJ20-02-80-S/AFJ30-03-80-S/AFJ40-04-80-S



#### Large Flow Type

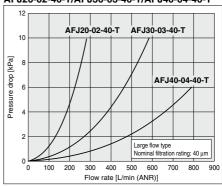
5 μm

#### AFJ20-02-5-T/AFJ30-03-5-T/AFJ40-04-5-T



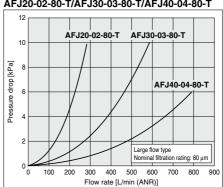
**40** μm

#### AFJ20-02-40-T/AFJ30-03-40-T/AFJ40-04-40-T



**80** μm

#### AFJ20-02-80-T/AFJ30-03-80-T/AFJ40-04-80-T



SP ZCUK

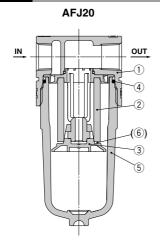
AMJ

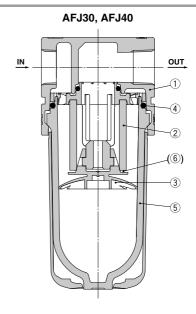
AFJ AMV ZH -X185 Related

Products

## AFJ20 to AFJ40 Series

#### Construction





#### **Component Parts**

No.	Description	Material	Model	Note
1	Body	Aluminum die-cast	AFJ20 to AFJ40	White

#### Replacement Parts

No.	Dee	aviation	Material	Part number				
INO.	Des	cription	Material	AFJ20	AFJ30	AFJ40		
		<b>5</b> μ <b>m</b>	Non-woven fabric	fabric AF20P-060S AF		AF40P-060S		
2	Filter element	<b>40</b> μm	PA	AF22P-820S	AF32P-820S	AF42P-820S		
		<b>80</b> μ <b>m</b>	PA	AF22P-830S	AF32P-830S	AF42P-830S		
3	Baffle	·	PBT	AF22P-040S	AF32P-040S	AF42P-040S		
4	Bowl O-ring		NBR	C2SFP-260S	C32FP-260S	C42FP-260S		
5	Bowl assembly Note 1)		Polycarbonate	C2SJ	C3SJ	C4SJ		
6	Seal Note 2)		NBR	AW22P-070S	AW32P-070S	AW42P-070S		

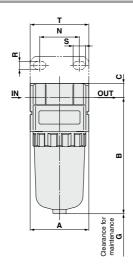
Note 1) Bowl assembly includes the bowl O-ring.
Please consult with SMC separately for psi and °F unit display specifications.
Bowl assembly for the AFJ30 and AFJ40 models comes with a bowl guard (Material: Polycarbonate).

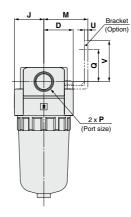
Note 2) The seal is for 40  $\mu m$  and 80  $\mu m$  elements.

## Vacuum Filter AFJ20 to AFJ40 Series

#### **Dimensions**

#### AFJ20





SP

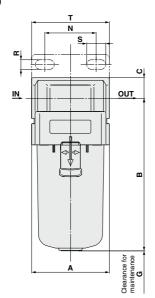
ZCUK

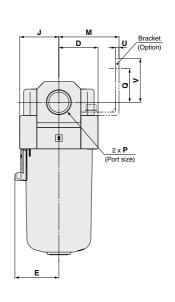
AMJ

AFJ

ZH -X185 Related Products

**AFJ30, AFJ40** 





	Standard specifications							Optional specifications								
Model		Standard specifications							Bracket mount							
	P	Α	В	С	D	E	G	J	M	N	Q	R	S	Т	U	V 28 30
AFJ20	1/8, 1/4	40	79.2	9.8	20	_	25	20	30	27	22	5.4	8.4	40	2.3	28
AFJ30	1/4, 3/8	53	104.1	14	26.7	30	35	26.7	41	35	23	6.5	13	53	2.3	30
AFJ40	1/4, 3/8, 1/2	70	136.1	18	35.4	38.4	40	35.4	50	52	26	8.5	12.5	70	2.3	35



# AFJ Series Specific Product Precautions 1

Be sure to read this before handling the products. Refer to back page 50 for Safety Instructions.

#### **Design / Selection**

## **⚠** Warning

 The standard bowl for the vacuum filter is made of polycarbonate. Do not use in an environment where they are exposed to or come in contact with organic solvents, chemicals, cutting oil, synthetic oil, alkali, and thread lock solutions.

Effects of atmosphere of organic solvents and chemicals, and where these elements are likely to adhere to the equipment. Chemical data for substances causing degradation (Reference)

			Material			
Туре	Chemical name	Application examples	Polycar- bonate	Nylon		
Acid	Hydrochloric acid Sulfuric acid, Phosphoric acid Chromic acid	Acid washing liquid for metals	Δ	×		
Alkaline	Sodium hydroxide (Caustic soda) Potash Calcium hydroxide (Slack lime) Ammonia water Carbonate of soda	Degreasing of metals Industrial salts Water-soluble cutting oil	×	0		
Inorganic salts	Sodium sulfide Sulfate of potash Sulfate of soda	_	×	Δ		
Chlorine solvents	Carbon tetrachloride Chloroform Ethylene chloride Methylene chloride	Cleansing liquid for metals Printing ink Dilution	×	Δ		
Aromatic series	Benzene Toluene Paint thinner	Coatings Dry cleaning	×	Δ		
Ketone	Acetone Methyl ethyl ketone Cyclohexane	Photographic film Dry cleaning Textile industries	×	×		
Alcohol	Ethyl alcohol IPA Methyl alcohol	Antifreeze Adhesives	Δ	×		
Oil	Gasoline Kerosene	_	×	0		
Ester	Phthalic acid dimethyl Phthalic acid diethyl Acetic acid	Synthetic oil Anti-rust additives	×	0		
Ether	Methyl ether Ethyl ether	Brake oil additives	×	0		
Amino	Methyl amino	Cutting oil Brake oil additives Rubber accelerator	×	×		
Others	Thread-lock fluid Sea water Leak tester  lly safe  \( \triangle \) Some effective (Some effetive (Some effettive (Some effetti	-	×	Δ		

- Do not use the product under pressure except momentary pressure (0.5 MPa or less) such as pressure release.
- 3. Avoid use exposed to direct sunlight.
- 4. Oil included in the compressed air cannot be separated.
- If a more powerful moisture separator of moist is necessary, the vacuum drain separator AMJ series is recommended.
- Do not disassemble the product or make any modifications, including additional machining.

It may cause human injury and/or an accident.

#### Maintenance

## **⚠** Warning

- Replace the element every 2 years or when the pressure drop becomes 20 kPa, whichever comes first, to prevent damage to the element.
- Perform periodic inspection, cleaning and replacement of the filter element.
- 3. When a filter element is used repeatedly, clean it with air blow or wash it with a neutral detergent. (For 40  $\mu$ m, For 80  $\mu$ m) Check the condition of the element and replace the element with a new one when the specifications are not satisfied.
- Filter element may peel off the mesh. Do not apply excessive force to the mesh.
- Drainage should be discharged before it reaches the upper limit. If drainage flows out to the outlet side, it can cause malfunction.

Furthermore, when drainage is to be discharged or the element replaced, first confirm that all equipment etc is stopped, and return the interior of the bowl to atmospheric pressure before proceeding.

#### Mounting / Adjustment

### 

 When the bowl is installed on the AFJ30 or AFJ40, install it so that the lock button lines up to the groove of the front (or the back) of the body to avoid drop or damage of the bowl.



The products must be installed vertically with the bowl downward.

There should be adequate space for mounting and removing of the bowl. Refer to the Dimensions section of each part for necessary space.





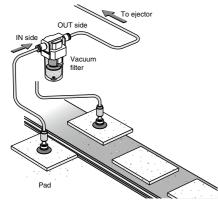
# AFJ Series Specific Product Precautions 2

Be sure to read this before handling the products. Refer to back page 50 for Safety Instructions.

#### Mounting / Adjustment

## 

When piping is being installed, connect IN for work side and OUT for ejector. Incorrect connections may cause malfunction.



#### 4. Operation Manual

Install the products and operate them only after reading the Operation Manual carefully and understanding its contents. Also, keep the manual where it can be referred to as necessary.

#### **Piping**

## **⚠** Warning

 To screw a piping material into a component, tighten with the recommended tightening torque while holding the female thread side.

If the tightening torque is not enough, looseness and seal failure can occur. On the other hand, excess tightening torque can cause damage to the threads. Furthermore, tightening without holding the female thread side can cause damage due to the excess force that is applied directly to the piping bracket.

#### Recommended Tightening Torque

re-construction of the contract of the c							
Connection thread	Proper tightening torque [N·m]						
1/8	7 to 9						
1/4	12 to 14						
3/8	22 to 24						
1/2	28 to 30						

- Before using an SMC fitting and S coupler, please refer to "Tightening the threaded portion of the connection thread" of the Fittings & Tubing Precautions.
- Piping materials without flexibility such as steel tube piping, are prone to be effected by excess moment load and vibration from the piping side. Use flexible tubing in between to avoid such an effect.

### 

1. Preparation before piping

Before piping is connected, it should be thoroughly blown out with air (flushing) or washed to remove chips, cutting oil and other debris from inside the pipe.

#### Piping

#### 

2. Winding of sealant tape

When screwing piping or fittings into ports, ensure that chips from the pipe threads or sealing material do not enter the valve. Also, if sealant tape is used, leave 1.5 to 2 thread ridges exposed at the end of the threads.



SP

ZCUK

AMJ

AFJ

AMV

-X185

Related Products

3. Piping to products

When piping to a product, refer to the Operation Manual to avoid mistakes regarding the IN/OUT port.

#### Air Supply

## <u> Marning</u>

1. Type of fluids

Please consult with SMC when using the product in applications other than compressed air.

#### **⚠** Caution

 Ensure that the fluid and ambient temperature are within the specified range.

When using at low temperatures, drain or moisture could solidify or freeze, causing damage to the seals and equipment malfunction. Therefore, take appropriate measures to prevent freezing. For compressed air quality, refer to Air Preparation Equipment Selection Guide (Best Pneumatics No. 6).

#### **Operating Environment**

## **∧** Warning

 Do not use in an atmosphere having corrosive gases, chemicals, sea water, water, water vapor, or where there is direct contact with any of these.

Refer to each drawing on the material of the AFJ.

- 2. Do not expose the product to direct sunlight for an extended period of time.
- 3. Do not use in a place subject to heavy vibration and/or shock.
- Do not mount the product in locations where it is exposed to radiant heat.

#### Maintenance

## <u> Marning</u>

Perform periodical inspections to detect any cracks, scratches, or other deterioration of the transparent resin bowl.

Replace with a new bowl when any kind of deterioration is found. Otherwise, damage may occur.

Perform periodical inspections to detect dirt on the transparent resin bowl.When you find dirt on the bowl, clean with a mild household cleanser.Do not use other cleaning agents. Otherwise, this can cause damage.

